REDO wall-mounted washbasin

Ref. 121710

Polished satin 304 stainless steel



DESCRIPTION

REDO wall-mounted washbasin - Ref. 121710

Wall-mounted washbasin.
Basin internal diameter: 320mm.
Clean and simple design.
Bacteriostatic 304 stainless steel.
Polished satin finish.

Stainless steel thickness: 1.2mm. Rounded edges prevent injury. With central tap hole Ø 35mm.

Supplied with 1 1/4" waste.

Without overflow.

Supplied with fixing elements.

CE marked. Complies with European standard EN 14688.

Weight: 3kg.

[Formerly ref: 0211710008]

ADVANTAGES



Bacteriostatic 304 stainless steel, smooth surface



Rounded edges prevent injury

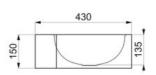


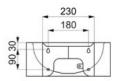
Clean and simple design

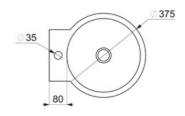
TECHNICAL FEATURES

REDO wall-mounted washbasin - Ref. 121710

Height	150mm
Length	375mm
Width	430mm
Thickness	1.2mm
Finish	304 polished satin stainless steel







© DELABIE http://www.delabie.com