



PRICE LIST COMPLETE RANGE

VALID FROM 01.01.2020

WAGNER
EWAR

Table of contents

Article	Productline	Page
AC	Accessories	22
BA	The safe grip accessories	32
BF	The safe grip · Barrier-free living	29
L	L-Line	26
PC	P-Line accessories	28
PP	P-Line	27
WA	Fittings	25
WP	A-Line	3
	Covering frames	33
	Consumables	35
	Spare parts	33
	Options	34

Liquid soap dispensers for disposable bottles are supplied with a first fill of Ewaderm Soft, foam soap dispensers with a first fill of foam soap concentrate.

Paper towel dispensers are supplied with one package of Ewadry Premium paper towels.

With the P-Line only foam soap dispensers are supplied with a first fill.

Specifications are over all dimensions width x height x depth.

Indication of weights are approx. values including packaging or including first fill.

Hint powder coatings: When ordering, please indicate RAL color.

Minimum order value of 1.000 € gross, or with surcharge of 100 € gross per color.

Prices are ex works including packaging, plus 1% transport insurance and VAT.

The parcel shipment is CO₂ - neutral.

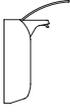
A-Line

Article of stainless steel AISI 316L or according to material specification * = with first fill	Article-No. mounting	satin finished	highly polished	powder-coating <small>(please note hint on page 2)</small>
		Prices in € Ident-No.	Prices in € Ident-No.	Prices in € Ident-No.
Liquid soap dispenser				
 500 ml soap bottle * Weight: 1,7 kg Dimensions: 70 x 270 x 120 mm	WP101 surface	196,- 727 301	242,- 731 970	210,- 728 075
Liquid soap dispenser				
 700 ml fixed soap tank Weight: 1,2 kg Dimensions: 70 x 270 x 120 mm	WP101-1 surface	196,- 727 303	242,- 731 303	210,- 728 303
Sensor liquid soap dispenser				
 500 ml soap bottle * Weight: 2,1 kg Dimensions: 85 x 257 x 120 mm Options: power supply, see page 34	WP101e surface	290,- 727 333	337,- 731 333	305,- 728 333
Liquid soap dispenser				
 950 ml soap bottle * Weight: 2,4 kg Dimensions: 80 x 298 x 120 mm	WP102 surface	202,- 727 302	259,- 731 302	218,- 728 076
Liquid soap dispenser				
 850 ml plug-in tank Weight: 1,4 kg Dimensions: 80 x 298 x 120 mm	WP102-1 surface	202,- 727 304	259,- 731 304	218,- 728 304
Disinfectant dispenser				
 950 ml fixed tank Weight: 1,4 kg Dimensions: 80 x 298 x 120 mm	WP102-7 surface	212,- 727 309	269,- 731 309	228,- 728 309
Sensor liquid soap dispenser				
 950 ml soap bottle * Weight: 2,8 kg Dimensions: 85 x 298 x 120 mm Options: power supply, see page 34	WP102e surface	297,- 727 306	354,- 731 306	314,- 728 306
Sensor liquid soap dispenser				
 850 ml plug-in tank Weight: 1,8 kg Dimensions: 85 x 298 x 120 mm Options: power supply, see page 34	WP102e-1 surface	297,- 727 308	354,- 731 308	314,- 728 308
Sensor disinfectant dispenser				
 950 ml fixed tank Weight: 1,8 kg Dimensions: 85 x 298 x 120 mm Options: power supply, see page 34	WP102e-7 surface	307,- 727 311	365,- 731 311	324,- 728 311
Foam soap dispenser				
 400 ml foam soap concentrate * Weight: 2,4 kg Dimensions: 80 x 298 x 120 mm	WP103 surface	246,- 727 103	302,- 731 103	262,- 728 072
Liquid soap dispenser				
 1000 ml fixed soap tank Weight: 2,0 kg Dimensions: 148 x 148 x 120 mm	WP105 surface	246,- 727 599	286,- 731 599	262,- 728 110

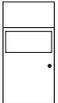
A-Line

Article of stainless steel AISI 304 or according to material specification * = with first fill	Article-No. mounting	satin finished	highly polished	powder-coating <small>(please note hint on page 2)</small>
		Prices in € Ident-No.	Prices in € Ident-No.	Prices in € Ident-No.
Liquid soap dispenser				
 1000 ml fixed tank Weight: 2,0 kg Dimensions: 148 x 148 x 120 mm	WP106 flushed AISI 316L	246,- 727 607	263,- 731 607	261,- 728 111
Liquid soap dispenser				
 200 ml fixed tank Weight: 0,8 kg Dimensions: 70 x 170 x 90 mm	WP107 surface AISI 316L	169,- 727 307	205,- 731 307	181,- 728 307
Paper towel dispenser				
 ca. 750 paper towels Weight: 4,4 kg Dimensions: 298 x 448 x 120 mm	* WP111 surface	207,- 727 449	283,- 731 449	262,- 728 124
Paper towel dispenser				
 ca. 500 paper towels Weight: 4,8 kg Dimensions: 298 x 448 x 120 mm	* WP112 flushed	270,- 727 579	306,- 731 579	319,- 728 118
Paper towel dispenser				
 ca. 500 paper towels Weight: 3,2 kg Dimensions: 298 x 298 x 120 mm	* WP113 surface	182,- 727 433	251,- 731 433	222,- 728 125
Paper towel dispenser				
 ca. 250 paper towels Weight: 3,7 kg Dimensions: 298 x 298 x 120 mm	* WP114 flushed	244,- 727 570	273,- 731 570	277,- 728 119
Paper towel dispenser				
 ca. 250 paper towels Weight: 3,9 kg Dimensions: 200 x 300 x 185 mm	* WP117 tabletop	275,- 727 040	310,- 731 040	310,- 728 040
Tissue dispenser				
 1 Kleenex®-Box Weight: 1,5 kg Dimensions: 269 x 122,5 x 76 mm	WP118 surface	125,- 727 520	168,- 731 520	155,- 728 520
Wet wipe toilet paper dispenser				
 Weight: 1,3 kg Dimensions: 172 x 79 x 130 mm	WP119 surface	113,- 727 525	166,- 731 525	141,- 729 525
Disinfectant dispenser				
 500 ml disinfectant Weight: 1,0 kg Dimensions: 80 x 245 x 220 mm	WP120 surface	125,- 727 120		
Receptacle for WP 120				
 Weight: 0,5 kg Dimensions: 150 x 365 x 260 mm	surface	57,- 727 130		
Cover plate lockable for WP 120				
 Weight: 0,3 kg Dimensions: 77 x 187 x 70 mm	surface	38,- 727 132		

A-Line

Article of stainless steel AISI 304 or according to material specification * = with first fill	Article-No. mounting	satin finished	highly polished	powder-coating <small>(please note hint on page 2)</small>
		Prices in € Ident-No.	Prices in € Ident-No.	Prices in € Ident-No.
Disinfectant dispenser				
 1000 ml disinfectant Weight: 1,2 kg Dimensions: 92 x 290 x 225 mm	WP121 surface	144,- 727 121		
Receptacle for WP 121				
 Weight: 0,5 kg Dimensions: 150 x 410 x 260 mm	surface	60,- 727 131		
Cover plate lockable for WP 121				
 Weight: 0,3 kg Dimensions: 89 x 232 x 77 mm	surface	39,- 727 133		
Tabletop disinfectant dispenser chrome plated				
 refillable from the top Weight: 0,8 kg Dimensions: 68 x 334 x 129 mm	WP122-1 tabletop		222,- 923 339	
Tabletop disinfectant dispenser stainless steel				
 refillable from the top Weight: 0,8 kg Dimensions: 68 x 334 x 129 mm	WP122-3 tabletop AISI 316L	344,- 923 340	423,- 931 340	
Glove dispenser				
 for 1 box disposable gloves Weight: 1,1 kg Dimensions: 250 x 138 x 88 mm	WP123 surface	63,- 727 545	91,- 731 545	101,- 728 545
Waste bin				
 ca. 23 l open at top Weight: 3,8 kg Dimensions: 298 x 448 x 170 mm	WP126 (WP178) surface	158,- 727 733	222,- 731 733	221,- 728 080
Waste bin				
 ca. 16 l Weight: 7,9 kg Dimensions: 448 x 598 x 120 mm	WP131 surface	310,- 727 566	415,- 731 566	401,- 728 120
Waste bin				
 ca. 12 l Weight: 5,7 kg Dimensions: 298 x 598 x 140 mm Options: hygiene bin, see page 34	WP133 surface	272,- 727 562	361,- 731 562	337,- 728 121
Waste bin				
 ca. 11 l Weight: 5,7 kg Dimensions: 298 x 598 x 120 mm Options: hygiene bin, see page 34	WP134 flushed	269,- 727 548	315,- 731 548	325,- 728 123
Swing flap with covering frame				
 Installation on the front side Weight: 0,8 kg Dimensions: 298 x 148 x 32 mm	WP135 under-counter	128,- 764 220	152,- 741 220	142,- 728 221

A-Line

Article of stainless steel AISI 304 or according to material specification * = with first fill	Article-No. mounting	satin finished Prices in € Ident-No.	highly polished Prices in € Ident-No.	powder-coating (please note hint on page 2) Prices in € Ident-No.
Swing flap with covering frame				
 Installation on the front side Weight: 0,8 kg Dimensions: 326 x 173 x 32 mm	WP136 under-counter	128,- 764 657	153,- 731 657	144,- 728 657
Hygiene waste bin				
 ca. 6 l plastic hygiene bin Weight: 5,9 kg Dimensions: 298 x 448 x 120 mm	WP137 surface	367,- 728 100	444,- 731 100	416,- 728 115
Hygiene-Waste bin				
 ca. 6 l plastic hygiene bin Weight: 5,9 kg Dimensions: 298 x 598 x 120 mm	WP138 flushed	395,- 728 150	431,- 731 150	436,- 728 116
Waste bin				
 ca. 18 l Weight: 7,1 kg Dimensions: 298 x 448 x 310 mm Options: base, console, see page 33	WP139 under-counter	305,- 727 405	381,- 731 405	378,- 728 129
Hygiene waste bin				
 ca. 12 l with storage container for paper sanitary bags Weight: 6,6 kg Dimensions: 282 x 392 x 203 mm	WP140 surface	328,- 727 087	422,- 731 087	395,- 728 087
Disposal frame				
 Installation on the top side Weight: 0,7 kg Dimensions: 170 x 170 x 100 mm	WP145 tabletop	96,- 727 145	134,- 731 145	115,- 729 145
Disposal frame				
 Installation on the front side Weight: 0,5 kg Dimensions: 298 x 148 x 20 mm	WP146-1 under-counter	69,- 727 146	96,- 731 146	81,- 729 146
Waste bin				
 ca. 32 l Weight: 11,5 kg Dimensions: 298 x 898 x 220 mm	WP147 flushed	474,- 727 147	582,- 731 147	552,- 728 147
Toilet roll holder				
 for 1 roll, lockable Weight: 0,7 kg Dimensions: 140 x 110 x 90 mm	WP148 surface	105,- 764 190	125,- 731 190	120,- 728 190
Double toilet roll holder				
 for 2 rolls, lockable Weight: 0,9 kg Dimensions: 240 x 110 x 90 mm	WP149 surface	122,- 764 210	152,- 732 210	155,- 730 210

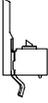
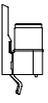
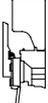
A-Line

Article of stainless steel AISI 304 or according to material specification * = with first fill	Article-No. mounting	satin finished	highly polished	powder-coating <small>(please note hint on page 2)</small>
		Prices in € Ident-No.	Prices in € Ident-No.	Prices in € Ident-No.
Waste basket				
 ca. 72 l chrome plated Weight: 1,3 kg Dimensions: 400 x 600 x 300 mm	WP150 surface		95,- 922 117	
Waste basket				
 ca. 72 l stainless steel Weight: 1,3 kg Dimensions: 400 x 600 x 300 mm	WP150-1 surface	119,- 922 118		
Waste basket				
 ca. 72 l plastic coated Weight: 1,3 kg Dimensions: 400 x 600 x 300 mm	WP150-2 surface			57,- 922 116
Waste basket				
 ca. 48 l chrome plated Weight: 1,1 kg Dimensions: 400 x 600 x 200 mm	WP151 surface		53,- 922 932	
Waste basket				
 ca. 48 l stainless steel Weight: 1,1 kg Dimensions: 400 x 600 x 200 mm	WP151-1 surface	79,- 922 931		
Waste basket				
 ca. 48 l plastic coated Weight: 1,1 kg Dimensions: 400 x 600 x 200 mm	WP151-2 surface			41,- 922 933
Waste bin				
 ca. 34 l open at top Weight: 5,6 kg Dimensions: 298 x 598 x 190 mm	WP152 (WP178-P) surface	183,- 727 195	261,- 731 195	267,- 728 195
Disposal flap self-closing				
 Installation on the top side Weight: 0,9 kg Dimensions: 170 x 235 x 30 mm	WP154 tabletop	166,- 727 220	189,- 732 220	180,- 728 220
Disposal flap self-closing				
 Installation on the top side Weight: 1,5 kg Dimensions: 300 x 235 x 30 mm	WP154-1 tabletop	198,- 727 230	225,- 731 230	217,- 728 230
Sanitary bag storage container				
 for paper sanitary bags Weight: 1,3 kg Dimensions: 298 x 148 x 100 mm	WP155 surface	102,- 727 665	137,- 731 665	145,- 728 112
Sanitary bag dispenser				
 for 1 box plastic sanitary bags Weight: 0,6 kg Dimensions: 100 x 130 x 25 mm	* WP156 surface	103,- 727 500	122,- 731 500	117,- 728 143
Sanitary bag dispenser lockable				
 for 1 box plastic sanitary bags Weight: 0,6 kg Dimensions: 100 x 170 x 25 mm	* WP156-1 surface	126,- 727 518	155,- 731 518	149,- 728 518

A-Line

Article of stainless steel AISI 304 or according to material specification * = with first fill	Article-No. mounting	satin finished	highly polished	powder-coating (please note hint on page 2)
		Prices in € Ident-No.	Prices in € Ident-No.	Prices in € Ident-No.
Toilet roll holder  for 1 roll Weight: 1,1 kg Dimensions: 163 x 170 x 100 mm	WP157 flushed	105,- 727 740	125,- 731 740	119,- 728 740
Disposal flap self-closing  Installation on the top side Weight: 0,9 kg Dimensions: 170 x 170 x 30 mm	WP158-1 tabletop	166,- 727 238	189,- 731 238	180,- 728 238
Waste disposal ring  Installation on the top side Weight: 0,4 kg Dimensions: Ø 150 x 100 mm	WP159 tabletop	93,- 727 080	125,- 731 080	110,- 729 080
Waste disposal ring  Installation on the front side Weight: 0,2 kg Dimensions: Ø 150 x 20 mm	WP159-1 under-counter	63,- 727 075	85,- 731 075	72,- 729 075
Toilet brush set  closed construction Weight: 3,5 kg Dimensions: 148 x 448 x 120 mm	WP161 flushed	256,- 727 360	285,- 731 360	
Toilet brush set  closed construction Weight: 3,5 kg Dimensions: 148 x 448 x 120 mm	WP162 surface	256,- 727 380	329,- 731 380	
Large roll holder  1 large roll max. Ø 280 x 100 mm Weight: 4,8 kg Dimensions: 353 x 350 x 120 mm	WP163 surface	282,- 727 090	357,- 731 090	332,- 729 090
Toilet roll holder  for 4 rolls Weight: 6,1 kg Dimensions: 353 x 350 x 120 mm	WP 163-S surface	384,- 727 290	458,- 731 290	435,- 728 290
Toilet roll holder  with hidden reserve roll Weight: 3,2 kg Dimensions: 148 x 348 x 150 mm	WP164 surface	302,- 727 200	369,- 733 200	341,- 728 203
Paper towel dispenser  ca. 250 paper towels Weight: 3,4 kg Dimensions: 326 x 173 x 164 mm	* WP165 under-counter	177,- 764 186	202,- 731 186	212,- 728 114
Paper towel dispenser  ca. 250 paper towels Weight: 3,1 kg Dimensions: 298 x 148 x 164 mm	* WP166 under-counter	177,- 764 200	201,- 732 200	212,- 730 200
Toilet roll holder  with hidden reserve roll Weight: 3,2 kg Dimensions: 148 x 348 x 150 mm	WP167 flushed	302,- 728 500	328,- 732 500	341,- 729 500

A-Line

Article of stainless steel AISI 304 or according to material specification * = with first fill	Article-No. mounting	satin finished	highly polished	powder-coating <small>(please note hint on page 2)</small>
		Prices in € Ident-No.	Prices in € Ident-No.	Prices in € Ident-No.
Toilet roll storage container				
 for 5 rolls Weight: 2,6 kg Dimensions: 120 x 680 x 130 mm	WP168 surface	122,- 727 168	204,- 731 168	150,- 728 168
Toilet paper sheet dispenser				
 for 500 sheets Weight: 2,5 kg Dimensions: 120 x 298 x 120 mm	WP169 surface	145,- 753 200	203,- 731 200	168,- 729 200
Paper towel dispenser				
 ca. 500 paper towels * Weight: 5,6 kg Dimensions: 298 x 148 x 310 mm	WP170 under-counter	348,- 727 408	370,- 731 408	388,- 728 128
Soap dispenser for cabinet				
 950 (500) ml soap bottle * Weight: 2,7 kg Dimensions: 67(69) x 259(221) x 97(88) mm Options: plug-in tank, see page 34	WP173 cabinet AISI 316L	88,- 727 173		
Soap dispenser for cabinet				
 200 ml fixed soap tank Weight: 0,7 kg Dimensions: 67 x 150 x 88 mm	WP173-1 cabinet AISI 316L	81,- 727 174		
Foam soap dispenser for cabinet				
 400 ml foam soap concentrate * Weight: 0,9 kg Dimensions: 67 x 247 x 115 mm	WP173-5 cabinet AISI 316L	124,- 727 185		
Disinfectant dispenser for cabinet				
 950 ml fixed soap tank Weight: 0,5 kg Dimensions: 71 x 229 x 110 mm	WP173-7 cabinet AISI 316L	98,- 727 178		
Sensor soap dispenser for cabinet				
 950 (500) ml soap bottle * Weight: 1,6 kg Dimensions: 87 x 293(255) x 129(121) mm Options: plug-in tank, power supply, see page 34	WP173e cabinet AISI 316L	182,- 727 183		
Sensor soap dispenser for cabinet				
 200 ml fixed soap tank Weight: 1,0 kg Dimensions: 87 x 174 x 120 mm Options: power supply, see page 34	WP173e-1 cabinet AISI 316L	175,- 727 184		
Sensor disinfectant dispenser for cabinet				
 950 ml fixed soap tank Weight: 1,1 kg Dimensions: 87 x 248 x 120 mm Options: power supply, see page 34	WP173e-7 cabinet AISI 316L	194,- 727 186		

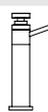
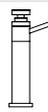
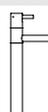
A-Line

Article of stainless steel AISI 304 or according to material specification * = with first fill	Article-No. mounting	satin finished	highly polished	powder-coating (please note hint on page 2)
		Prices in € Ident-No.	Prices in € Ident-No.	Prices in € Ident-No.
Soap dispenser for fixed mirror				
 200 ml fixed soap tank Weight: 0,5 kg Dimensions: 68 x 155 x 98 mm	WP174 behind mirror AISI 316L	151,- 727 030		
Soap dispenser for fixed mirror				
 950 (500) ml soap bottle Weight: 1,5 kg Dimensions: 91 x 259(221) x 98 mm Options: plug-in tank, see page 34	* WP174-2 behind mirror AISI 316L	157,- 727 036		
Foam soap dispenser for fixed mirror				
 400 ml foam soap concentrate Weight: 1,2 kg Dimensions: 69 x 250 x 127 mm	* WP174-5 behind mirror AISI 316L	184,- 727 048		
Disinfectant dispenser for fixed mirror				
 950 ml fixed soap tank Weight: 0,7 kg Dimensions: 71 x 230 x 121 mm	WP174-7 behind mirror AISI 316L	167,- 727 049		
Sensor soap dispenser for fixed mirror				
 200 ml fixed soap tank Weight: 1,2 kg Dimensions: 86 x 207 x 148 mm Options: power supply, see page 34	WP174e behind mirror AISI 316L	247,- 727 038		
Sensor soap dispenser for fixed mirror				
 950 (500) ml soap bottle Weight: 2,2 kg Dimensions: 86 x 287(248) x 148 mm Options: plug-in tank, power supply, see page 34	* WP174e-2 behind mirror AISI 316L	253,- 727 039		
Sensor disinfectant dispenser for fixed mirror				
 950 ml fixed soap tank Weight: 1,3 kg Dimensions: 86 x 242 x 150 mm Options: power supply, see page 34	WP174e-7 behind mirror AISI 316L	263,- 727 046		
Paper towel dispenser for cabinet				
 ca. 500 paper towels Weight: 2,4 kg Dimensions: 298 x 298 x 121 mm	* WP175 cabinet	139,- 727 055		
Paper towel dispenser for fixed mirror				
 ca. 500 paper towels Weight: 4,4 kg Dimensions: 298 x 360 x 120 mm	* WP176 behind mirror	207,- 727 060		
Paper towel dispenser for fixed mirror				
 ca. 500 paper towels with drawer Weight: 5,3 kg Dimensions: 298 x 385 x 135 mm	* WP176-1 behind mirror	304,- 727 065		

A-Line

Article of stainless steel AISI 304 or according to material specification * = with first fill	Article-No. mounting	satin finished Prices in € Ident-No.	highly polished Prices in € Ident-No.	powder-coating <small>(please note hint on page 2)</small> Prices in € Ident-No.
Hygiene waste bin				
 ca. 4 l with plastic sanitary bag dispenser Weight: 2,8 kg Dimensions: 220 x 250 x 115 mm	* WP177 surface	197,- 727 085	248,- 731 085	231,- 728 085
Hygiene waste bin				
 ca. 4 l with plastic sanitary bag dispenser and vanity flap Weight: 3,9 kg Dimensions: 220 x 344 x 115 mm	* WP177-1 surface	253,- 727 240	315,- 732 240	291,- 729 240
Hygiene waste bin				
 ca. 12 l with plastic sanitary bag dispenser Weight: 5,7 kg Dimensions: 300 x 398 x 155 mm	* WP177-2 surface	324,- 727 340	417,- 731 340	390,- 728 340
Hygiene waste bin				
 ca. 4 l Weight: 2,5 kg Dimensions: 200 x 250 x 115 mm	WP179 surface	142,- 727 050	189,- 731 050	171,- 728 030
Hygiene waste bin				
 ca. 4 l with vanity flap Weight: 3,6 kg Dimensions: 200 x 344 x 115 mm	WP179-1 surface	198,- 727 250	259,- 734 250	237,- 729 250
Hygiene waste bin				
 ca. 12 l Weight: 5,5 kg Dimensions: 300 x 398 x 155 mm	WP179-2 surface	262,- 727 350	345,- 731 350	328,- 729 350
Waste bin				
 ca. 36 l 2 hinged flaps Weight: 9,6 kg Dimensions: 298 x 598 x 308 mm Options: hygiene bin, see page 34	WP180 surface	508,- 769 048	623,- 731 048	592,- 728 048
Waste bin				
 ca. 36 l open at top Weight: 9,6 kg Dimensions: 298 x 598 x 308 mm Options: hygiene bin, see page 34	WP181 surface	426,- 769 047	519,- 731 047	512,- 728 047
Waste bin				
 ca. 60 l open at top Weight: 7,4 kg Dimensions: 400 x 600 x 250 mm	WP183 (WP183-P) surface	262,- 727 690	362,- 731 690	352,- 728 690
Waste bin				
 ca. 40 l open at top, incl. holder Weight: 7,5 kg Dimensions: 298 x 448 x 300 mm	WP188 under-counter	336,- 727 615	442,- 731 615	434,- 728 615

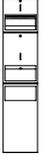
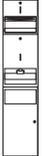
A-Line

Article of stainless steel AISI 304 or according to material specification * = with first fill	Article-No. mounting	satin finished	highly polished	powder-coating <small>(please note hint on page 2)</small>
		Prices in € Ident-No.	Prices in € Ident-No.	Prices in € Ident-No.
Tabletop soap dispenser chrome plated				
 refillable from the top Weight: 1,0 kg Dimensions: 65 x 359 x 120 mm	WP189-1 tabletop		275,- 923 375	
Tabletop soap dispenser stainless steel				
 refillable from the top Weight: 1,0 kg Dimensions: 65 x 359 x 120 mm	WP189-3 tabletop AISI 316L	588,- 923 376	667,- 931 376	
Tabletop soap dispenser chrome plated				
 refillable from the top Weight: 0,6 kg Dimensions: 65 x 312 x 130 mm	WP190 tabletop		140,- 923 368	
Tabletop soap dispenser chrome plated				
 refillable from the top Weight: 0,7 kg Dimensions: 65 x 310 x 130 mm Options: rose, see page 34	WP191-1 tabletop		132,- 923 942	
Tabletop soap dispenser stainless steel				
 refillable from the top Weight: 0,7 kg Dimensions: 65 x 310 x 130 mm Options: rose, see page 34	WP191-3 tabletop AISI 316L	336,- 924 027	415,- 931 191	
Tabletop soap dispenser chrome plated				
 refillable from the top Weight: 1,6 kg Dimensions: 65 x 456 x 160 mm Options: rose, see page 34	WP192-1 tabletop		323,- 923 370	
Tabletop soap dispenser stainless steel				
 refillable from the top Weight: 1,6 kg Dimensions: 65 x 456 x 160 mm Options: rose, see page 34	WP192-3 tabletop AISI 316L	548,- 923 371	650,- 931 371	
Tabletop soap dispenser chrome plated				
 refillable from the top Weight: 1,2 kg Dimensions: 65 x 328 x 165 mm	WP193 tabletop		159,- 923 151	
Panel mounted liquid soap dispenser				
 with suction tube Weight: 0,9 kg Dimensions: 40 x 220 x 40 mm	WP194 panel AISI 316L	315,- 727 305	370,- 731 305	
Tabletop soap dispenser stainless steel				
 refillable from the top Weight: 0,9 kg Dimensions: 60 x 420 x 125 mm	WP195 tabletop AISI 316L	312,- 925 210	395,- 931 210	
Tabletop soap dispenser stainless steel				
 refillable from the top Weight: 1,4 kg Dimensions: 60 x 566 x 125 mm	WP195-10 tabletop AISI 316L	456,- 925 215	563,- 931 215	

A-Line

Article of stainless steel AISI 304 or according to material specification * = with first fill	Article-No. mounting	satin finished Prices in € Ident-No.	highly polished Prices in € Ident-No.	powder-coating <small>(please note hint on page 2)</small> Prices in € Ident-No.
Waste basket				
 ca. 52,5 l chrome plated Weight: 1,1 kg Dimensions: 350 x 600 x 250 mm	WP196 under-counter surface		89,- 923 117	
Waste basket				
 ca. 44 l chrome plated Weight: 0,9 kg Dimensions: 350 x 500 x 250 mm	WP197 under-counter surface		83,- 924 117	
Waste bin				
 ca. 43 l open at top Weight: 8,0 kg Dimensions: 298 x 450 x 510 mm Options: base, console, see page 33	WP198 under-counter	370,- 828 180	482,- 831 180	473,- 829 180
Syphon cover				
 rounded with fixing springs Weight: 0,9 kg Dimensions: Ø 121 x 268 mm	WP199 under-counter	40,- 727 505	71,- 731 505	66,- 728 505
Waste basket				
 ca. 35 l chrome plated Weight: 1,0 kg Dimensions: 350 x 400 x 250 mm	WP201 under-counter surface		74,- 923 201	
Liquid soap dispenser				
 950 ml soap bottle Weight: 4,0 kg Dimensions: 148 x 448 x 120 mm Options: plug-in tank, see page 34	* WP208 flushed AISI 316L	263,- 727 596	291,- 731 596	295,- 728 146
Foam soap dispenser				
 400 ml foam soap concentrate Weight: 3,4 kg Dimensions: 148 x 448 x 120 mm	* WP208-5 flushed AISI 316L	302,- 727 591	329,- 731 591	333,- 728 591
Disinfectant dispenser				
 950 ml fixed tank Weight: 3,0 kg Dimensions: 148 x 448 x 120 mm	WP208-7 flushed AISI 316L	274,- 727 586	301,- 731 586	305,- 728 586
Sensor liquid soap dispenser				
 950 ml soap bottle Weight: 4,4 kg Dimensions: 148 x 448 x 120 mm Options: plug-in tank, power supply, see page 34	* WP208e flushed AISI 316L	360,- 727 598	386,- 731 598	389,- 728 598
Sensor disinfectant dispenser				
 950 ml fixed tank Weight: 3,4 kg Dimensions: 148 x 448 x 120 mm Options: power supply, see page 34	WP208e-7 flushed AISI 316L	370,- 727 595	396,- 731 595	400,- 728 595
Sanitary bag dispenser lockable				
 for 1 box plastic sanitary bags Weight: 0,8 kg Dimensions: 148 x 148 x 50 mm	* WP256 flushed	159,- 727 510	176,- 731 510	174,- 728 510

A-Line

Article of stainless steel AISI 304 or according to material specification * = with first fill	Article-No. mounting	satin finished Prices in € Ident-No.	highly polished Prices in € Ident-No.	powder-coating <small>(please note hint on page 2)</small> Prices in € Ident-No.
Combination soap/paper/waste				
 <p>Soap dispenser 950 ml bottle * Paper towel dispenser ca. 250 towels * Waste bin with flap ca. 11 l Weight: 15,4 kg Dimensions: 298 x 1348 x 120 mm Options: hygiene bin, plug-in tank, see page 34</p>	WP500 flushed	874,- 727 625	964,- 731 625	939,- 728 144
Combination foam soap/paper/waste				
 <p>Foam soap dispenser 400 ml bottle * Paper towel dispenser ca. 250 towels * Waste bin with flap ca. 11 l Weight: 14,9 kg Dimensions: 298 x 1348 x 120 mm Options: hygiene bin, see page 34</p>	WP500-5 flushed	913,- 727 619	1002,- 731 619	977,- 728 619
Combination sensor-soap/paper/waste				
 <p>Sensor soap dispenser 950 ml bottle * Paper towel dispenser ca. 250 towels * Waste bin with flap ca. 11 l Weight: 15,8 kg Dimensions: 298 x 1348 x 120 mm Options: hygiene bin, plug-in tank, power supply, see page 34</p>	WP500e flushed	970,- 727 626	1058,- 731 626	1035,- 728 626
Combination paper/waste				
 <p>Paper towel dispenser ca. 250 towels * Waste bin with flap ca. 11 l Weight: 8,5 kg Dimensions: 298 x 645 x 164 mm</p>	WP501 flushed	529,- 728 000	589,- 731 000	580,- 728 136
Combination soap/paper				
 <p>Soap dispenser 1000 ml tank * Paper towel dispenser ca. 250 towels * Weight: 4,3 kg Dimensions: 448 x 148 x 164 mm</p>	WP506 flushed	402,- 727 613	430,- 731 613	435,- 728 613
Combination soap/paper/waste				
 <p>Soap dispenser 950 ml bottle * Paper towel dispenser ca. 250 towels * Waste bin with flap ca. 11 l Weight: 15,4 kg Dimensions: 298 x 1348 x 120 mm Options: hygiene bin, plug-in tank, see page 34</p>	WP510 surface	874,- 727 645	1047,- 732 970	984,- 728 145
Combination foam soap/paper/waste				
 <p>Foam soap dispenser 400 ml bottle * Paper towel dispenser ca. 250 towels * Waste bin with flap ca. 11 l Weight: 14,9 kg Dimensions: 298 x 1348 x 120 mm Options: hygiene bin, see page 34</p>	WP510-5 surface	913,- 727 785	1084,- 731 785	1022,- 728 785

A-Line

Article of stainless steel AISI 304 or according to material specification * = with first fill	Article-No. mounting	satin finished Prices in € Ident-No.	highly polished Prices in € Ident-No.	powder-coating (please note hint on page 2) Prices in € Ident-No.
Combination sensor-soap/paper/waste				
 Sensor soap dispenser 950 ml bottle * Paper towel dispenser ca. 250 towels * Waste bin with flap ca. 11 l Weight: 15,8 kg Dimensions: 298 x 1348 x 120 mm Options: hygiene bin, plug-in tank, power supply, see page 34	WP510e surface	970,- 727 745	1141,- 731 745	1080,- 728 745
Combination paper/waste				
 Paper towel dispenser ca. 250 towels * Waste bin with flap ca. 11 l Weight: 8,5 kg Dimensions: 298 x 645 x 164 mm Options: base, console, see page 33	WP511 under-counter	529,- 728 050	624,- 732 050	580,- 728 137
Combination paper/waste				
 Paper towel dispenser ca. 500 towels * Waste bin with flap ca. 18 l Weight: 11,9 kg Dimensions: 298 x 596 x 310 mm Options: base, console, see page 33	WP520 under-counter	591,- 727 651	703,- 731 651	627,- 728 132
Combination paper/waste				
 Paper towel dispenser ca. 250 towels * Waste bin with flap ca. 11 l Weight: 9,3 kg Dimensions: 298 x 898 x 120 mm	WP530 flushed	517,- 722 982	582,- 731 982	570,- 728 092
Combination paper/waste				
 Paper towel dispenser ca. 250 towels * Waste bin with flap ca. 11 l Weight: 9,3 kg Dimensions: 298 x 898 x 120 mm	WP535 surface	517,- 722 992	634,- 731 992	594,- 728 090
Combination paper/waste				
 Paper towel dispenser ca. 500 towels * Waste bin with flap ca. 11 l Weight: 10,6 kg Dimensions: 298 x 1048 x 120 mm	WP540 flushed	543,- 722 983	614,- 731 983	608,- 728 093
Combination paper/waste				
 Paper towel dispenser ca. 500 towels * Waste bin with flap ca. 11 l Weight: 10,6 kg Dimensions: 298 x 1048 x 120 mm	WP545 surface	543,- 722 993	675,- 731 993	636,- 728 091
Combination soap/paper				
 Soap dispenser 500 ml bottle * Paper towel dispenser ca. 500 towels * Weight: 4,4 kg Dimensions: 400 x 298 x 120 mm	WP550 surface	350,- 727 780	424,- 731 780	399,- 728 780

A-Line

Article of stainless steel AISI 304 or according to material specification * = with first fill	Article-No. mounting	satin finished	highly polished	powder-coating (please note hint on page 2)
		Prices in € Ident-No.	Prices in € Ident-No.	Prices in € Ident-No.
Combination foam soap/paper				
 Foam soap dispenser 400 ml bottle * Paper towel dispenser ca. 500 towels * Weight: 3,9 kg Dimensions: 400 x 298 x 120 mm	WP550-5 surface	388,- 727 787	463,- 731 787	437,- 728 787
Combination sensor soap/paper				
 Sensor soap dispenser 500 ml bottle * Paper towel dispenser ca. 500 towels * Weight: 4,8 kg Dimensions: 400 x 298 x 120 mm Options: power supply, see page 34	WP550e surface	466,- 727 782	520,- 731 782	494,- 728 782
Combination soap/disinfectant/lotion				
 Soap dispenser 950 ml bottle * Disinfectant dispenser 950 ml tank * Lotion dispenser 950 ml bottle * Weight: 5,3 kg Dimensions: 298 x 298 x 121 mm Options: plug-in tank, see page 34	WP575 surface AISI 316L	413,- 727 730	488,- 731 730	461,- 728 730
Sensor-combination soap/disinfectant/lotion				
 Sensor soap dispenser 950 ml bottle * Sensor disinfectant dispenser 950 ml tank * Sensor lotion dispenser 950 ml bottle * Weight: 6,4 kg Dimensions: 298 x 298 x 121 mm Options: plug-in tank, power supply, see page 34	WP575e surface AISI 316L	698,- 727 735	771,- 731 735	746,- 728 735
Combination soap/lotion				
 Soap dispenser 950 ml bottle * Lotion dispenser 950 ml bottle * Weight: 4,4 kg Dimensions: 218 x 298 x 121 mm Options: plug-in tank, see page 34	WP585 surface AISI 316L	304,- 727 720	370,- 731 720	336,- 728 720
Sensor-combination soap/lotion				
 Sensor soap dispenser 950 ml bottle * Sensor lotion dispenser 950 ml bottle * Weight: 5,2 kg Dimensions: 218 x 298 x 121 mm Options: plug-in tank, power supply, see page 34	WP585e surface AISI 316L	483,- 727 725	549,- 731 725	515,- 728 725
Combination soap/disinfectant				
 Soap dispenser 950 ml bottle * Disinfectant dispenser 950 ml tank * Weight: 3,4 kg Dimensions: 218 x 298 x 121 mm Options: plug-in tank, see page 34	WP585-7 surface AISI 316L	314,- 727 721	380,- 731 721	346,- 728 721

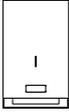
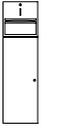
A-Line

Article of stainless steel AISI 304 or according to material specification * = with first fill	Article-No. mounting	satin finished Prices in € Ident-No.	highly polished Prices in € Ident-No.	powder-coating <small>(please note hint on page 2)</small> Prices in € Ident-No.
Sensor-combination soap/disinfectant				
 Soap dispenser 950 ml bottle * Sensor disinfectant dispenser 950 ml tank Weight: 4,2 kg Dimensions: 218 x 298 x 121 mm Options: plug-in tank, power supply, see page 34	WP585e-7 surface AISI 316L	493,- 727 726	559,- 731 726	525,- 728 726
Mirror cupboard with soap/paper				
 Soap dispenser 950 ml bottle * Paper towel dispenser ca. 500 towels * Weight: 11,5 kg Dimensions: 450 x 450 x 130 mm Options: lighting set, plug-in tank, see page 34	WP600 surface	645,- 727 850		
Mirror cupboard with foam soap/paper				
 Foam soap dispenser 400 ml bottle * Paper towel dispenser ca. 500 towels * Weight: 11,0 kg Dimensions: 450 x 450 x 130 mm Options: lighting set, see page 34	WP600-5 surface	683,- 727 852		
Mirror cupboard with sensor soap/paper				
 Sensor soap dispenser 950 ml bottle * Paper towel dispenser ca. 500 towels * Weight: 11,9 kg Dimensions: 450 x 450 x 130 mm Options: lighting set, plug-in tank, power supply, see page 34	WP600e surface	742,- 727 851		
Stainless steel mirror				
 600 x 600 mm 2,9 kg	WP601		144,- 727 855	
600 x 400 mm 2,0 kg	WP602		108,- 727 865	
800 x 400 mm 2,7 kg	WP603		134,- 727 870	
700 x 500 mm 2,8 kg	WP604		147,- 727 875	
Other sizes also available on request				
Combination paper/waste				
 Paper towel dispenser ca. 750 towels * Waste bin ca. 13 l Weight: 18,2 kg Dimensions: 298 x 1198 x 140 mm	WP610 flushed	838,- 769 049	910,- 731 049	912,- 728 135
Combination paper/waste				
 Paper towel dispenser ca. 250 towels * Waste bin ca. 7 l Weight: 11,7 kg Dimensions: 298 x 748 x 140 mm	WP612 flushed	754,- 769 040	807,- 732 040	797,- 769 060






A-Line

Article of stainless steel AISI 304 or according to material specification * = with first fill	Article-No. mounting	satin finished	highly polished	powder-coating <small>(please note hint on page 2)</small>
		Prices in € Ident-No.	Prices in € Ident-No.	Prices in € Ident-No.
Mirror cupboard with soap/paper				
 Soap dispenser 950 ml bottle Paper towel dispenser ca. 750 towels Weight: 19,4 kg Dimensions: 600 x 600 x 130 mm Options: lighting set, plug-in tank, see page 34	* * WP650 surface	777,- 727 890		
Mirror cupboard with foam soap/paper				
 Foam soap dispenser 400 ml bottle Paper towel dispenser ca. 750 towels Weight: 18,9 kg Dimensions: 600 x 600 x 130 mm Options: lighting set, see page 34	* * WP 650-5 surface	814,- 727 892		
Mirror cupboard with sensor soap/paper				
 Sensor soap dispenser 950 ml bottle Paper towel dispenser ca. 750 towels Weight: 19,8 kg Dimensions: 600 x 600 x 130 mm Options: lighting set, plug-in tank, power supply, see page 34	* * WP650e surface	871,- 727 891		
Hot air hand dryer				
 2000 watts Weight: 7,2 kg Dimensions: 298 x 396 x 150 mm	WP1100 surface	660,- 733 010	715,- 731 010	701,- 729 010
Hot air hand dryer				
 2000 watts Weight: 7,2 kg Dimensions: 298 x 396 x 150 mm	WP1200 flushed	696,- 733 020	743,- 731 020	723,- 728 020
Sensor paper roll dispenser				
 Transformer-powered; 1 paper roll Weight: 10,3 kg Dimensions: 350 x 448 x 210 mm	* WP1300 surface	572,- 733 210	624,- 731 210	627,- 729 210
Sensor paper roll dispenser				
 Battery-powered; 1 paper roll Weight: 10,3 kg Dimensions: 350 x 448 x 210 mm	* WP1301 surface	572,- 733 220	624,- 730 220	627,- 729 220
Sensor paper roll dispenser				
 Transformer-powered; 1 paper roll Weight: 10,3 kg Dimensions: 350 x 448 x 210 mm	* WP1310 flushed	572,- 733 230	624,- 732 230	627,- 729 230
Sensor paper roll dispenser				
 Battery-powered; 1 paper roll Weight: 10,3 kg Dimensions: 350 x 448 x 210 mm	* WP1311 flushed	572,- 733 240	624,- 731 240	627,- 728 240
Sensor paper roll dispenser				
 Transformer-powered; 1 paper roll; with cabinet for 1 reserve roll Weight: 12,4 kg Dimensions: 350 x 580 x 210 mm	* WP1400 surface	631,- 733 250	700,- 732 250	694,- 728 250



A-Line

Article of stainless steel AISI 304 or according to material specification * = with first fill	Article-No. mounting	satin finished Prices in € Ident-No.	highly polished Prices in € Ident-No.	powder-coating (please note hint on page 2) Prices in € Ident-No.
Sensor paper roll dispenser				
 Battery-powered; 1 paper roll; with cabinet for 1 reserve roll Weight: 12,4 kg Dimensions: 350 x 580 x 210 mm	* WP1401 surface	631,- 733 260	700,- 732 260	694,- 728 260
Sensor paper roll dispenser				
 Transformer-powered; 1 paper roll; with cabinet for 1 reserve roll Weight: 12,4 kg Dimensions: 350 x 580 x 210 mm	* WP1410 flushed	631,- 733 270	700,- 732 270	694,- 728 270
Sensor paper roll dispenser				
 Battery-powered; 1 paper roll; with cabinet for 1 reserve roll Weight: 12,4 kg Dimensions: 350 x 580 x 210 mm	* WP1411 flushed	631,- 733 280	700,- 731 280	694,- 728 280
Nappy changer				
 Horizontal version Weight: 25,2 kg Dimensions: 900 x 566 x 135 mm	WP2010 flushed	1701,- 727 676		1899,- 728 676
Nappy changer				
 Horizontal version Weight: 25,2 kg Dimensions: 910 x 576 x 135 mm	WP2015 surface	1770,- 727 885		1969,- 728 885
Nappy changer				
 Vertical version Weight: 26,7 kg Dimensions: 530 x 936 x 135 mm	WP2110 flushed	1772,- 727 686		1972,- 728 686
Nappy changer				
 Vertical version Weight: 26,7 kg Dimensions: 540 x 946 x 135 mm	WP2115 surface	1803,- 727 886		2002,- 728 886
Paper roll dispenser for nappy changer				
 for 1 paper roll Ø 125 x 390 mm Weight: 3,8 kg Dimensions: 435 x 148 x 148 mm	WP2405 surface	232,- 727 680	303,- 731 680	282,- 728 680
Nappy bin				
 ca. 36 l with vanity flap Weight: 13,0 kg Dimensions: 298 x 780 x 310 mm	WP2505 surface	628,- 727 685	741,- 731 685	710,- 728 685
Combination paper/waste				
 Paper towel dispenser ca. 250 towels Waste bin ca. 32 l Weight: 13,4 kg Dimensions: 298 x 1048 x 220 mm	* WP5010 flushed	676,- 727 528	778,- 731 528	745,- 729 528

A-Line

Article of stainless steel AISI 304 or according to material specification * = with first fill	Article-No. mounting	satin finished	highly polished	powder-coating <small>(please note hint on page 2)</small>
		Prices in € Ident-No.	Prices in € Ident-No.	Prices in € Ident-No.
Combination paper/waste				
 Paper towel dispenser ca. 250 towels Waste bin ca. 32 l Weight: 13,4 kg Dimensions: 298 x 1048 x 220 mm	* WP5015 surface	676,- 722 996	846,- 731 996	769,- 728 996
Combination paper/waste				
 Paper towel dispenser ca. 500 towels Waste bin ca. 32 l Weight: 14,4 kg Dimensions: 298 x 1198 x 220 mm	* WP5110 flushed	723,- 727 526	832,- 731 526	796,- 729 526
Combination paper/waste				
 Paper towel dispenser ca. 500 towels Waste bin ca. 32 l Weight: 14,4 kg Dimensions: 298 x 1198 x 220 mm	* WP5115 surface	723,- 722 994	905,- 731 994	823,- 728 994
Combination paper/waste				
 Paper towel dispenser ca. 500 towels Waste bin ca. 32 l Weight: 14,7 kg Dimensions: 298 x 1198 x 220 mm	* WP5120 flushed	723,- 727 524	832,- 731 524	796,- 729 524
Combination paper/waste				
 Paper towel dispenser ca. 500 towels Waste bin ca. 32 l Weight: 14,7 kg Dimensions: 298 x 1198 x 220 mm	* WP5125 surface	723,- 722 995	905,- 731 995	823,- 728 995
Combination soap/paper/waste				
 Soap dispenser 950 ml bottle Paper towel dispenser ca. 500 towels Waste bin ca. 48 l Weight: 20,6 kg Dimensions: 448 x 1198 x 220 mm	* WP5410 flushed	948,- 727 529	1088,- 731 529	1042,- 729 529
Combination soap/paper/waste				
 Soap dispenser 950 ml bottle Paper towel dispenser ca. 500 towels Waste bin ca. 48 l Weight: 20,6 kg Dimensions: 448 x 1198 x 220 mm	* WP5415 surface	948,- 722 997	1184,- 731 997	1080,- 728 997
Combination soap/paper/waste				
 Soap dispenser 950 ml bottle Paper towel dispenser ca. 500 towels Waste bin ca. 48 l Weight: 21,6 kg Dimensions: 448 x 1198 x 220 mm	* WP5420 flushed	948,- 727 523	1088,- 731 523	1042,- 728 523
Combination soap/paper/waste				
 Soap dispenser 950 ml bottle Paper towel dispenser ca. 500 towels Waste bin ca. 48 l Weight: 21,6 kg Dimensions: 448 x 1198 x 220 mm	* WP5425 surface	948,- 722 975	1184,- 731 975	1080,- 728 975

A-Line

Article of stainless steel AISI 304 or according to material specification * = with first fill	Article-No. mounting	satin finished Prices in € Ident-No.	highly polished Prices in € Ident-No.	powder-coating <small>(please note hint on page 2)</small> Prices in € Ident-No.
Combination paper roll/waste				
 <p>Sensor paper roll dispenser, transformer-powered, 1 paper roll Waste bin ca. 48 l Weight: 25,8 kg Dimensions: 448 x 1348 x 220 mm</p>	* WP5450 flushed	1349,- 727 527	1552,- 731 527	1485,- 729 527
Combination paper roll/waste				
 <p>Sensor paper roll dispenser, battery-powered, 1 paper roll Waste bin ca. 48 l Weight: 25,8 kg Dimensions: 448 x 1348 x 220 mm</p>	* WP5451 flushed	1349,- 727 541	1552,- 731 541	1485,- 729 541
Combination paper roll/waste				
 <p>Sensor paper roll dispenser, transformer-powered, 1 paper roll Waste bin ca. 48 l Weight: 25,8 kg Dimensions: 448 x 1348 x 220 mm</p>	* WP5455 surface	1349,- 722 976	1687,- 731 976	1538,- 728 976
Combination paper roll/waste				
 <p>Sensor paper roll dispenser, battery-powered, 1 paper roll Waste bin ca. 48 l Weight: 25,8 kg Dimensions: 448 x 1348 x 220 mm</p>	* WP5456 surface	1349,- 722 977	1687,- 731 977	1538,- 728 977
Combination soap/paper/waste				
 <p>Soap dispenser 950 ml bottle Paper towel dispenser ca. 750 towels Waste bin ca. 72 l Weight: 26,7 kg Dimensions: 448 x 1348 x 320 mm</p>	* WP5710 flushed	1129,- 727 542	1298,- 731 542	1242,- 728 542
Combination soap/paper/waste				
 <p>Soap dispenser 950 ml bottle Paper towel dispenser ca. 750 towels Waste bin ca. 72 l Weight: 26,7 kg Dimensions: 448 x 1348 x 320 mm</p>	* WP5715 surface	1129,- 722 978	1411,- 731 978	1286,- 728 978
Combination soap/paper/waste				
 <p>Soap dispenser 950 ml bottle Paper towel dispenser ca. 750 towels Waste bin ca. 72 l Weight: 30,4 kg Dimensions: 448 x 1348 x 320 mm</p>	* WP5720 flushed	1129,- 727 546	1298,- 731 546	1242,- 728 546
Combination soap/paper/waste				
 <p>Soap dispenser 950 ml bottle Paper towel dispenser ca. 750 towels Waste bin ca. 72 l Weight: 30,4 kg Dimensions: 448 x 1348 x 320 mm</p>	* WP5725 surface	1129,- 722 979	1411,- 731 979	1286,- 728 979

Accessories

Article of solid stainless steel AISI 303 with mounting materials	Article-No.	satın finished	highly polished
		Prices in € Ident-No.	Prices in € Ident-No.
Ash tray			
 Weight: 0,6 kg Dimensions: 120 x 89 x 45 mm	AC211	112,- 700 211	131,- 731 211
Mini hook			
 Weight: 0,1 kg Dimensions: Ø 16 x 22 mm	AC214	27,- 700 214	33,- 731 214
Single hook			
 Weight: 0,2 kg Dimensions: Ø 45 x 36 mm	AC215	44,- 700 215	53,- 731 215
Double hook			
 Weight: 0,2 kg Dimensions: Ø 45 x 45 mm	AC216	52,- 702 216	64,- 732 216
Wall mounted door buffer with hook			
 Weight: 0,2 kg Dimensions: Ø 45 x 76 mm	AC217	52,- 700 217	66,- 731 217
Wall mounted door buffer			
 Weight: 0,3 kg Dimensions: Ø 45 x 110 mm	AC218	46,- 700 218	54,- 731 218
Wall mounted door buffer			
 Weight: 0,1 kg Dimensions: Ø 16 x 26 mm	AC219	31,- 700 219	
Toilet roll holder			
 Weight: 0,4 kg Dimensions: 150 x 92 x 44 mm	AC220	78,- 700 220	101,- 731 220
Toilet brush set			
 with replaceable brush head Weight: 1,4 kg Dimensions: 97 x 422 x 129 mm	AC221	181,- 700 221	231,- 731 221
Reserve toilet roll holder			
 Weight: 0,2 kg Dimensions: Ø 40 x 80 mm	AC222	33,- 700 222	39,- 731 222
Double reserve toilet roll holder			
 Weight: 0,7 kg Dimensions: 45 x 233 x 107 mm	AC225-2	81,- 700 225	113,- 731 225
Triple reserve toilet roll holder			
 Weight: 0,8 kg Dimensions: 45 x 333 x 107 mm	AC225-3	93,- 702 225	126,- 732 225

Accessories

Article of solid stainless steel AISI 303 with mounting materials	Article-No.	satın finished	highly polished
		Prices in € Ident-No.	Prices in € Ident-No.
Floor door stop 	AC227	50,- 700 227	61,- 731 227
Weight: 0,2 kg Dimensions: Ø 40 x 40 mm			
Floor door stop 	AC228	44,- 700 228	53,- 731 228
Weight: 0,2 kg Dimensions: Ø 40 x 26 mm			
Towel rail 	AC230	75,- 700 230	105,- 734 230
Weight: 0,5 kg Dimensions: 300 x 58 x 40 mm			
Towel rail 	AC231	87,- 700 231	115,- 734 231
Weight: 0,6 kg Dimensions: 450 x 58 x 40 mm			
Towel rail 	AC232	98,- 700 232	129,- 734 232
Weight: 0,8 kg Dimensions: 600 x 58 x 40 mm			
Toilet roll holder 	AC250	72,- 700 250	106,- 731 250
Weight: 0,4 kg Dimensions: 135 x 110 x 66 mm			
Double toilet roll holder 	AC252	105,- 700 252	147,- 731 252
Weight: 0,8 kg Dimensions: 260 x 110 x 66 mm			
Toilet brush set 	AC261	144,- 700 261	185,- 731 261
with replaceable brush head Weight: 1,4 kg Dimensions: 97 x 391 x 129 mm			
Soap shell 	AC270	111,- 700 270	129,- 731 270
Weight: 0,6 kg Dimensions: 120 x 89 x 45 mm			

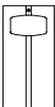

Accessories • Pictograms

Article of stainless steel AISI 304 satin finished, with mounting components Weight each 0,2 kg	self-adhesive each 24,- € Article-No. Ident-No.	for screwing each 31,- € Article-No. Ident-No.
„Man“  Dimensions: 120 x 135 x 2 mm	AC400 700 400	AC401 700 401
„WC“  Dimensions: 120 x 120 x 2 mm	AC404 700 404	AC405 700 405
„Woman“  Dimensions: 120 x 135 x 2 mm	AC410 700 410	AC411 700 411
„Child“  Dimensions: 120 x 120 x 2 mm	AC420 700 420	AC421 700 421
„Baby changing room“  Dimensions: 135 x 120 x 2 mm	AC422 700 422	AC423 700 423
„Soap“  Dimensions: 70 x 30 x 0,8 mm	AC425 700 425	
„Paper“  Dimensions: 70 x 30 x 0,8 mm	AC426 700 426	
„Handicapped“  Dimensions: 120 x 135 x 2 mm	AC430 700 430	AC431 700 431
„No smoking“  Dimensions: 120 x 135 x 2 mm	AC440 700 440	AC441 700 441
„Smoking“  Dimensions: 120 x 135 x 2 mm	AC450 700 450	AC451 700 451
„First Aid“  Dimensions: 120 x 120 x 2 mm	AC460 700 460	AC461 700 461
„Cloakroom“  Dimensions: 120 x 120 x 2 mm	AC470 700 470	AC471 700 471
„Kitchen“  Dimensions: 120 x 120 x 2 mm	AC490 700 490	AC491 700 491
„Shower“  Dimensions: 120 x 120 x 2 mm	AC494 700 494	AC495 700 495

Fittings

Article of solid stainless steel AISI 303	Article-No.	satın finished	highly polished
		Prices in € Ident-No.	Prices in € Ident-No.
Basin tap for normal pressure			
 Lever: 40 mm Weight: 1,6 kg Dimensions: 52 x 171 x 155 mm	WA100	420,- 924 266	514,- 931 266
Basin tap for normal pressure			
 Lever: 140 mm Weight: 1,6 kg Dimensions: 52 x 171 x 185 mm	WA100-1	451,- 924 276	549,- 931 276
Basin tap for normal pressure			
 Lever: 40 mm Weight: 1,7 kg Dimensions: 52 x 283 x 155 mm	WA110	570,- 925 266	694,- 932 266
Basin tap for normal pressure			
 Lever: 140 mm Weight: 1,7 kg Dimensions: 52 x 283 x 185 mm	WA110-1	601,- 925 276	729,- 932 276
Basin tap for low pressure			
 Lever: 40 mm Weight: 1,9 kg Dimensions: 52 x 171 x 155 mm	WA200	481,- 924 267	576,- 931 267
Basin tap for low pressure			
 Lever: 140 mm Weight: 1,9 kg Dimensions: 52 x 171 x 185 mm	WA200-1	513,- 924 277	609,- 931 277
Basin tap for low pressure			
 Lever: 40 mm Weight: 2,0 kg Dimensions: 52 x 283 x 155 mm	WA210	627,- 925 267	751,- 932 267
Basin tap for low pressure			
 Lever: 140 mm Weight: 2,0 kg Dimensions: 52 x 283 x 185 mm	WA210-1	659,- 925 277	783,- 932 277
Basin tap for normal pressure			
 Lever: 65 mm Weight: 2,9 kg Dimensions: 50 x 172 x 161 mm	WA500	507,- 924 265	601,- 931 265
Basin tap for normal pressure			
 Lever: 65 mm Weight: 2,9 kg Dimensions: 50 x 281 x 161 mm	WA510	697,- 925 265	818,- 932 265

L-Line

Article of stainless steel AISI 304		Article-No.	satın finished	powder-coating (please note hint on page 2)
* = with first fill		mounting	Prices in € Ident-No.	Prices in € Ident-No.
Liquid soap dispenser				
	950 ml soap bottle Weight: 2,9 kg Dimensions: 148 x 298 x 130 mm	* L109 surface	231,- 828 500	258,- 829 500
Sensor liquid soap dispenser				
	950 ml soap bottle Weight: 3,3 kg Dimensions: 148 x 298 x 130 mm	* L109e surface	326,- 828 510	352,- 829 510
Paper towel dispenser				
	ca. 750 paper towels Weight: 4,2 kg Dimensions: 298 x 448 x 130 mm	* L111 surface	247,- 828 433	302,- 829 433
Paper towel dispenser				
	ca. 500 paper towels Weight: 3,4 kg Dimensions: 298 x 298 x 130 mm	* L113 surface	227,- 828 449	268,- 829 449
Waste bin				
	ca. 12 l conical front Weight: 5,4 kg Dimensions: 298 x 598 x 140 mm	L133 surface	317,- 828 800	381,- 829 800
Waste bin				
	ca. 32 l perforated Weight: 4,7 kg Dimensions: 298 x 598 x 180 mm	L184 surface	260,- 828 130	
Waste bin				
	ca. 32 l unperforated, conical front Weight: 4,7 kg Dimensions: 298 x 598 x 180 mm	L185 surface	233,- 828 160	311,- 829 160
Waste bin				
	ca. 24 l perforated, conical front Weight: 3,8 kg Dimensions: 298 x 448 x 180 mm	L186 surface	231,- 828 135	
Waste bin				
	ca. 24 l unperforated, conical front Weight: 3,8 kg Dimensions: 298 x 448 x 180 mm	L187 surface	207,- 828 170	261,- 829 170
Waste bin				
	ca. 35 l incl. holder, perforated Weight: 5,8 kg Dimensions: 298 x 448 x 297 mm	L188 under-counter	386,- 828 140	
Waste bin				
	ca. 43 l open at top, perforated Weight: 8,0 kg Dimensions: 298 x 450 x 510 mm	L190 under-counter	414,- 828 150	

P-Line

Article of stainless steel AISI 304 with mounting materials * = with first fill	Article-No. mounting	satin finished Prices in € Ident-No.	highly polished Prices in € Ident-No.	powder-coating <small>(please note hint on page 2)</small> Prices in € Ident-No.
Paper towel dispenser without lock				
 ca. 500 paper towels Weight: 3,3 kg Dimensions: 298 x 298 x 120 mm	PP13 (WP113-P) surface	149,- 727 280	219,- 732 280	197,- 729 280
Liquid soap dispenser without lock				
 200 ml fixed soap tank Weight: 0,8 kg Dimensions: 70 x 172 x 90 mm	PP17 (WP107-P) surface	95,- 727 335	137,- 731 335	121,- 728 335
Liquid soap dispenser lockable				
 700 ml fixed soap tank Weight: 1,0 kg Dimensions: 80 x 248 x 120 mm	PP101 surface	134,- 727 337	187,- 731 337	172,- 728 337
Liquid soap dispenser lockable				
 1100 ml fixed soap tank Weight: 1,1 kg Dimensions: 80 x 298 x 120 mm	PP102 (WP102-P) surface	140,- 727 339	210,- 731 339	169,- 728 339
Disinfectant dispenser lockable				
 950 ml fixed soap tank Weight: 1,1 kg Dimensions: 80 x 298 x 120 mm	PP102-7 surface	151,- 727 334	220,- 731 334	180,- 728 334
Liquid foam soap dispenser lockable				
 400 ml foam soap concentrate * Weight: 2,4 kg Dimensions: 80 x 298 x 120 mm	PP103 surface	181,- 727 338	238,- 731 338	205,- 728 338
Liquid soap dispenser lockable				
 200 ml fixed soap tank Weight: 0,8 kg Dimensions: 70 x 172 x 90 mm	PP107 surface	105,- 727 336	147,- 731 336	131,- 728 336
Paper towel dispenser lockable				
 ca. 250 paper towels Weight: 2,0 kg Dimensions: 265 x 172 x 120 mm	PP108 (WP108) surface	119,- 727 530	177,- 731 530	161,- 728 530
Paper towel dispenser lockable				
 ca. 750 paper towels Weight: 3,2 kg Dimensions: 265 x 448 x 120 mm	PP111 surface	177,- 727 585	255,- 731 585	234,- 728 585
Paper towel dispenser lockable				
 ca. 500 paper towels Weight: 2,3 kg Dimensions: 265 x 298 x 120 mm	PP113 surface	159,- 727 540	225,- 731 540	200,- 728 540
Paper towel dispenser lockable				
 ca. 500 85 mm paper towels Weight: 2,3 kg Dimensions: 230 x 298 x 90 mm	PP115 surface	150,- 727 549	206,- 731 549	183,- 728 549
Waste bin				
 ca. 23 l open at top Weight: 3,0 kg Dimensions: 298 x 448 x 170 mm	PP126 surface	141,- 727 815	206,- 731 815	205,- 728 815

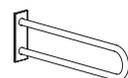
P-Line

Article of stainless steel AISI 304 with mounting materials	Article-No. mounting	satin finished	highly polished	powder-coating <small>(please note hint on page 2)</small>
		Prices in € Ident-No.	Prices in € Ident-No.	Prices in € Ident-No.
Waste bin				
 ca. 60 l open at top Weight: 2,9 kg Dimensions: 400 x 600 x 250 mm	PP151 (WP151-P) surface	160,- 727 670	211,- 731 670	208,- 728 670
Waste bin				
 ca. 34 l open at top Weight: 3,4 kg Dimensions: 298 x 598 x 190 mm	PP152 surface	165,- 727 810	243,- 731 810	250,- 728 810
Waste bin				
 ca. 45 l open at top Weight: 3,6 kg Dimensions: 298 x 598 x 250 mm	PP182 surface	210,- 727 805	298,- 731 805	289,- 728 805

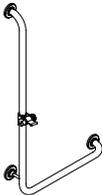
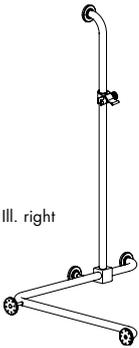
P-Line accessories

Article of stainless steel AISI 304 or solid AISI 303 with mounting materials	Article-No.	satin finished	highly polished
		Prices in € Ident-No.	Prices in € Ident-No.
Single hook			
 Weight: 0,1 kg Dimensions: Ø 45 x 36 mm	PC215	32,- 720 215	48,- 735 215
Reserve toilet roll holder			
 Weight: 0,2 kg Dimensions: Ø 45 x 80 mm	PC222	26,- 720 222	34,- 735 222
Toilet roll holder			
 Weight: 0,3 kg Dimensions: 144 x 107 x 36 mm	PC250	61,- 720 250	95,- 735 250
Toilet brush set			
 with replaceable brush head Weight: 1,4 kg Dimensions: 110 x 410 x 115 mm	PC261	101,- 720 261	148,- 735 261

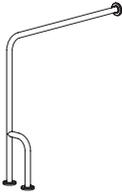
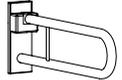
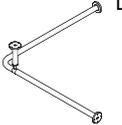
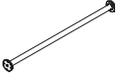
The safe grip • Barrier-free living

Article of stainless steel AISI 304 all rails with tube Ø 32 x 2 mm wall distance 106 mm	Article-No.	satın finished Prices in € Ident-No.	textured Prices in € Ident-No.
Grab rail			
Length: 300 mm Weight: 1,2 kg 	BF600	96,- 600 300	106,- 600 310
400 mm Weight: 1,3 kg		98,- 600 400	111,- 600 410
500 mm Weight: 1,5 kg		100,- 600 500	115,- 600 510
600 mm Weight: 1,6 kg		102,- 600 600	119,- 600 610
1000 mm Weight: 2,2 kg		111,- 601 000	142,- 601 010
Shower rail with shower riser			
with shower head holder Length: 600 mm Weight: 2,9 kg 	BF601	151,- 601 600	
800 mm Weight: 3,2 kg		155,- 601 800	
1000 mm Weight: 3,5 kg		158,- 601 001	
1100 mm Weight: 3,6 kg		162,- 601 100	
Support rail			
Wall plate 90 x 250 mm with concealed fixing Length: 500 mm Weight: 2,4 kg 	BF611	113,- 611 500	171,- 611 510
600 mm Weight: 2,7 kg		117,- 611 600	182,- 611 610
700 mm Weight: 3 kg		122,- 611 700	194,- 611 710
850 mm Weight: 3,5 kg		132,- 611 800	209,- 611 810
Angled grab rail 90°			
Left- or right-handed Length: 350 x 650 mm left Weight: 2,2 kg 	BF620	198,- 620 100	249,- 620 110
350 x 650 mm right Weight: 2,2 kg		198,- 620 200	249,- 620 210
400 x 750 mm left Weight: 2,5 kg		203,- 620 300	258,- 620 310
400 x 750 mm right Weight: 2,5 kg		203,- 620 400	258,- 620 410
each item includes mounting components, except BF 611 (see options on page 34)			

The safe grip • Barrier-free living

Article of stainless steel AISI 304 all rails with tube Ø 32 x 2 mm wall distance 106 mm	Article-No.	satın finished Prices in € Ident-No.	textured Prices in € Ident-No.		
Angled grab rail with shower riser					
 with shower head holder Left- or right-handed Weight: 4,8 kg Length: 600 x 1100 mm left	BF625	242,- 625 500			
600 x 1100 mm right Ill. right			242,- 625 600		
Angled grab rail 45°					
 Left- or right-handed Weight: 1,9 kg Length: 500 mm left	BF630	126,- 630 300	149,- 630 310		
500 mm right Ill. right				126,- 630 400	149,- 630 410
Angled grab rail 135°					
Left- or right-handed Weight: 2,1 kg Length: 700 mm left	BF635	132,- 635 100	157,- 635 110		
 700 mm right Ill. left				132,- 635 200	157,- 635 210
Shower grab rail with shower riser					
shower rail 1150 mm with shower head holder Left- or right-handed Length: 900 x 900 x 1150 mm left Weight: 7,5 kg	BF640				
 800 x 800 x 1150 mm left Weight: 7,2 kg				479,- 640 200	561,- 640 210
700 x 700 x 1150 mm left Weight: 7,0 kg				476,- 640 300	552,- 640 310
900 x 900 x 1150 mm right Weight: 7,5 kg				487,- 640 400	573,- 640 410
800 x 800 x 1150 mm right Weight: 7,2 kg				479,- 640 500	561,- 640 510
700 x 700 x 1150 mm right Weight: 7,0 kg				476,- 640 600	552,- 640 610
Ill. right					
Shower grab rail					
Length: 900 mm x 900 mm Weight: 3,7 kg	BF650	246,- 650 100	347,- 650 110		
 800 mm x 800 mm Weight: 3,4 kg				239,- 650 200	337,- 650 210
700 mm x 700 mm Weight: 3,1 kg				234,- 650 300	326,- 650 310
each item includes mounting components					

The safe grip • Barrier-free living

Article of stainless steel AISI 304 all rails with tube Ø 32 x 2 mm wall distance 106 mm	Article-No.	satın finished Prices in € Ident-No.	textured Prices in € Ident-No.
Wall-floor support rail			
 left- or right-handed Length: 850 x 850 mm right Weight: 4,0 kg 900 x 900 mm right Weight: 4,1 kg 850 x 850 mm left Weight: 4,0 kg 900 x 900 mm left Weight: 4,1 kg Ill. right	BF660	254,- 660 100 260,- 660 101 254,- 660 200 260,- 660 201	360,- 660 110 369,- 660 111 360,- 660 210 369,- 660 211
Hinged support rail			
 Wall plate 90 x 250 mm Length: 600 mm Weight: 4,6 kg 700 mm Weight: 4,7 kg 850 mm Weight: 5,2 kg	BF670	422,- 670 100 424,- 670 200 430,- 670 300	495,- 670 110 505,- 670 210 520,- 670 310
Corner shower curtain rail			
 with ceiling fixing (please state height when ordering) Length: 900 x 900 mm Weight: 3,4 kg 1000 x 1000 mm Weight: 3,6 kg 1200 x 1200 mm Weight: 4,2 kg 1500 x 1500 mm Weight: 5,1 kg 1000 x 1200 mm Weight: 3,9 kg 1000 x 1500 mm Weight: 4,4 kg	BF680	298,- 680 100 303,- 680 200 311,- 680 300 326,- 680 400 308,- 680 500 315,- 680 600	
Straight shower curtain rail			
 Length: 900 mm Weight: 2,1 kg 1000 mm Weight: 2,3 kg 1200 mm Weight: 2,5 kg 1500 mm Weight: 3,0 kg	BF690	144,- 690 900 147,- 691 000 152,- 691 200 157,- 691 500	
each item includes mounting components, except BF 670 (see options on page 34)			

Accessories: The safe grip · Barrier-free living

Article	Article-No.	Prices in € Ident-No.
Toilet roll holder		
 only together with a (hinged) support rail, tightly welded Weight: 0,2 kg Dimensions: 130 mm x 100 mm	BA010	66,- 600 010
Pre-installed fixing plate with cover		
 for retrofitting a (hinged) support rail Weight: 1,1 kg Dimensions: 90 x 250 x 6 mm	BA017	49,- 600 017
Flush and call device		
 compatible with 868.4 MHz flush systems Weight: 0,2 kg Dimensions: 108 x 68 x 71 mm	BA020	233,- 600 020
Receiver for call device		
 compatible with 868.4 MHz systems incl. power supply Weight: 0,4 kg Dimensions: 153 x 85 x 110	BA025	385,- 600 025
Showerhead holder		
 Nylon, grey Weight: 0,2 kg Dimensions: 88 x 37 x 113	BA035	81,- 600 035
Shower curtain ring		
 PA grey, 10 pieces Weight: 0,2 kg	BA045	30,- 600 045
Flush device for large and small volume of water		
 compatible with 868.4 MHz flush systems Weight: 0,2 kg Dimensions: 108 x 68 x 71 mm	BA063	233,- 600 063
Removable folding seat		
 chrome-plated brass, black seat surface and drain, can be hung into shower grab rail, angled grab rail with shower riser and grab rail with shower riser. TÜV certified. Weight: 12,3 kg Dimensions: 430 x 470 x 580 mm	BA200	702,- 600 200
Fixed folding seat		
 chrome-plated brass, black seat surface, for surface mounting. TÜV certified. Weight: 9,1 kg Dimensions: 460 x 180 x 435 mm	BA210	336,- 600 210
Fixed backrest for folding seat		
 with black surface, removable for cleaning Weight: 1,4 kg Dimensions: 380 x 180 x 30 mm	BA220	92,- 600 220
Backrest for toilet seat		
 with 500 mm rail Weight: 1,5 kg Dimensions: 543 x 210 x 140 mm	BA250	207,- 600 250
Corner basket, chrome-plated brass		
 Weight: 0,5 kg Dimensions: 220 x 47 x 160 mm	BA260	54,- 600 260
Straight basket, chrome-plated brass		
 Weight: 0,9 kg Dimensions: 265 x 87 x 123 mm	BA270	115,- 600 270
Adjustable mirror		
 Weight: 9,0 kg Dimensions: 600 x 540 x 90 mm	BA300	406,- 601 300

Covering frames / bases / consoles

Article of stainless steel AISI 304	for article-No.	satin finished	highly polished	powder coating (please note hint on page 2)
		Prices in € Ident-No.	Prices in € Ident-No.	Prices in € Ident-No.
Covering frame 16 x 16 mm				
for outer dimensions : 148 x 148 mm weight : 0,2 kg	WP106	46,- 768 970	60,- 768 970 - HGL	60,- 768 970 - RAL
for outer dimensions : 148 x 348 mm weight : 0,3 kg	WP167	57,- 768 646	74,- 768 646 - HGL	74,- 768 646 - RAL
for outer dimensions : 148 x 448 mm weight : 0,3 kg	WP161/208	63,- 768 643	82,- 768 643 - HGL	82,- 768 643 - RAL
for outer dimensions : 298 x 148 mm weight : 0,3 kg	WP170	50,- 768 658	65,- 768 658 - HGL	65,- 768 658 - RAL
for outer dimensions : 298 x 298 mm weight : 0,4 kg	WP114	63,- 768 645	82,- 768 645 - HGL	82,- 768 645 - RAL
for outer dimensions : 298 x 396 mm weight : 0,4 kg	WP1200	57,- 768 655	74,- 768 655 - HGL	74,- 768 655 - RAL
for outer dimensions : 298 x 448 mm weight : 0,4 kg	WP112	67,- 768 644	87,- 768 644 - HGL	87,- 768 644 - RAL
for outer dimensions : 298 x 598 mm weight : 0,5 kg	WP134/138	71,- 768 647	92,- 768 647 - HGL	92,- 768 647 - RAL
for outer dimensions : 298 x 645 mm weight : 0,5 kg	WP501	66,- 768 652	86,- 768 652 - HGL	86,- 768 652 - RAL
for outer dimensions : 298 x 748 mm weight : 0,6 kg	WP612	75,- 768 654	98,- 768 654 - HGL	98,- 768 654 - RAL
for outer dimensions : 298 x 898 mm weight : 0,6 kg	WP147/530	72,- 768 650	94,- 768 650 - HGL	94,- 768 650 - RAL
for outer dimensions : 298 x 1048 mm weight : 0,7 kg	WP540/5010	92,- 768 649	120,- 768 649 - HGL	120,- 768 649 - RAL
for outer dimensions : 298 x 1198 mm weight : 0,7 kg	WP610/5110/5120	97,- 768 653	126,- 768 653 - HGL	126,- 768 653 - RAL
for outer dimensions : 298 x 1348 mm weight : 0,8 kg	WP500	100,- 768 648	130,- 768 648 - HGL	130,- 768 648 - RAL
for outer dimensions : 350 x 448 mm weight : 0,4 kg	WP1310/1311	61,- 768 656	79,- 768 656 - HGL	79,- 768 656 - RAL
for outer dimensions : 350 x 580 mm weight : 0,5 kg	WP1410/1411	66,- 768 657	86,- 768 657 - HGL	86,- 768 657 - RAL
for outer dimensions : 448 x 148 mm weight : 0,2 kg	WP506	60,- 768 663	78,- 768 663 - HGL	78,- 768 663 - RAL
for outer dimensions : 448 x 1198 mm weight : 1,0 kg	WP5410/5420	106,- 768 659	138,- 768 659 - HGL	138,- 768 659 - RAL
for outer dimensions : 448 x 1348 mm weight : 1,1 kg	WP5450/5451 WP5710/5720	116,- 768 660	151,- 768 660 - HGL	151,- 768 660 - RAL
for outer dimensions : 530 x 936 mm weight : 1,1 kg	WP2110	95,- 768 662	124,- 768 662 - HGL	124,- 768 662 - RAL
for outer dimensions : 900 x 566 mm weight : 1,1 kg	WP2010	95,- 768 661	124,- 768 661 - HGL	124,- 768 661 - RAL
Base				
Please state dimensions when ordering	WP139/198/511/520	159,- 735 630	193,- 731 630	172,- 728 630
Console				
Please state dimensions when ordering	WP139/198/511/520	172,- 727 652	209,- 731 652	184,- 728 652

Options

Article to use with	Prices in € Ident-No.
Power supply for eModule for all sensor soap dispensers 3 Volts (instead of battery operation)	28,- 923 060
Mounting set 1 for (hinged) support rails Kind of wall: Wood Contents: 6 hexagon screws in stainless steel	26,- 923 210
Mounting set 2 for (hinged) support rails Kind of wall: Concrete (>BN15) Contents: Each 6 hexagon screws in stainless steel and dowels	37,- 923 211
Mounting set 3 for (hinged) support rails Kind of wall: Light concrete / gas concrete / vertical coring bricks / gypsum bricks Contents: Each 6 hexagon screws in stainless steel, anchors and anchor shells	71,- 923 212
Spout 170 mm with perlator WA100, WA100-1, WA110, WA110-1, WA200, WA200-1, WA210, WA210-1	140,- 924 286
Washer / rose 50 mm chrome plated WP191-1, WP192-1	47,- 923 160
Washer / rose 50 mm stainless steel WP191-3, WP192-3	63,- 923159
Lighting set WP600, WP600e, WP600-5	45,- 727 853
Lighting set WP650, WP650e, WP650-5	56,- 727 893
Plastic hygiene bin in polystyrene WP18 WP180, WP181 ca. 36 l, 264 x 476 x 285 mm	77,- 922 500
Plastic hygiene bin in polystyrene WP33 WP133 ca. 12 l, 264 x 384 x 123 mm	56,- 923 530
Plastic hygiene bin in polystyrene WP34 WP134, WP500, WP510 ca. 11 l, 264 x 384 x 103 mm	54,- 923 543
Plug-in tank 850 ml WP102, WP102e, WP173, WP173e, WP174-2, WP174e-2, WP208, WP208e WP500, WP500e, WP510, WP510e, WP575, WP575e, WP600, WP600e, WP650, WP650e	20,- 937 201
Pictogram "Soap" made of paper, self-adhesive, silver WP173, WP173-1, WP173-5, WP173e, WP173e-1, WP174, WP174-2, WP174-5, WP174e WP174e-2	2,- 922 509
Pictogram "Paper" made of paper, self-adhesive, silver WP176, WP176-1	2,- 924 559
Pictogram "Disinfection" made of paper, self-adhesive, silver WP173-7, WP173e-7, WP174-7, WP174e-7	2,- 924 558
Bottom valve for suction tube WP 122-1, WP 122-3, WP 189-1, WP 189-3, WP 190, WP 191-1, WP 191-3, WP 192-1 WP 192-3, WP 193, WP 194, WP 195, WP 195-10	22,- 924 029

Consumables

Article	Prices in € Ident-No.
Paper towels Ewadry Premium 40 x 150 towels, 100% cellulose, white ca. 25 x 23 cm, V-folding, two-ply 15,8 kg, 710 x 480 x 340 mm	126,- 923 501
Liquid soap Ewaderm Soft 12 x 500 ml, biologically degradable 7,2 kg, 310 x 195 x 195 mm	46,- 950 594
Liquid soap Ewaderm Soft 12 x 950 ml, biologically degradable 12,8 kg, 370 x 240 x 235 mm	65,- 950 595
Liquid soap Ewaderm Sept 12 x 950 ml, biologically degradable anti-bacterial 12,8 kg, 370 x 240 x 235 mm	88,- 921 685
Closing cap for soap bottles 10 pieces 0,1 kg, 100 x 40 x 70 mm	3,- 950 597
Liquid soap Ewaderm Soft 10 l pack, biologically degradable 10,6 kg, 225 x 295 x 185 mm	39,- 921 920
Liquid soap Ewaderm Sept 10 l pack, biologically degradable anti-bacterial 10,6 kg, 225 x 295 x 185 mm	57,- 923 433
Soap foam concentrate 12 x 400 ml, for foam dispenser 5,4 kg, 275 x 175 x 240 mm	68,- 950 599
Hand lotion Ewacare 12 x 950 ml, 12,8 kg, 370 x 240 x 235 mm	182,- 950 590
Hand lotion Ewacare 10 l pack 10,6 kg, 225 x 295 x 185 mm	100,- 950 591
Fabric standbags 3 pieces (PP151,WP183) 0,7 kg, 235 x 380 x 590 mm	46,- 922 921
Fabric standbags 3 pieces (PP/WP126) 0,4 kg, 160 x 280 x 425 mm	36,- 922 920
Fabric standbags 3 pieces (PP/WP152) 0,6 kg, 180 x 280 x 575 mm	41,- 922 922
Fabric standbags 3 pieces (PP182) 0,6 kg, 240 x 280 x 575 mm	53,- 929 000
Sanitary bags, plastic 10 x 30 (WP156/177) 0,5 kg, 210 x 125 x 85 mm	39,- 923 528
Sanitary bags, plastic 50 x 30 (WP156/177) 2,2 kg, 440 x 140 x 230 mm	115,- 923 529
EWAR-Stainless steel cleaner 400 ml, spray can 0,5 kg, 240 x 130 x 70 mm	21,- 950 521

Spare parts

Article	Prices in € Ident-No.
<i>Locks/Keys/Closures</i>	
Key lock straight lug (all PP/WP + L 190, from 1999)	10,- 924 450
Key lock with hook (not L-Line, from 1999)	10,- 924 454
Lock L 111, L 113, L 133 cranked lug	12,- 924 451
Lock L 109, L 109e straight lug	12,- 924 452
Key for cylinder lock (one pair) (from 1990)	3,- 924 455
Lock lever WP610/612	11,- 923 546
Lock chrome plated brass (until 1990)	9,- 923 539
Key „Ewar“ (one piece) (until 1990)	2,- 703 176
Magnetic clip L133	6,- 922 848
Mini Latsch WP161/162	11,- 923 551

Article	Prices in € Ident-No.
<i>Fittings</i>	
Perlator M18x1 WA100-300 (until 2017)	12,- 924 280
Thread piece M18x1 for perlator WA100-300 (until 2017)	32,- 923 951
Perlator M22x1 WA100-300 (from 2018)	12,- 924 282
Thread piece M22x1 for perlator WA100-300 (from 2018)	37,- 923 952
Perlator M24x1 WA500/510	17,- 924 283
Rosette WA100-300	36,- 924 255
Cartridge WA100/110/200/210/500/510	39,- 924 260
Cartridge WA300 without collar (from 2007)	159,- 924 264
Cartridge WA300 (until 2004)	60,- 924 262
Pushbutton WA300	64,- 924 238

Spare parts

Article	Prices in € Ident-No.
<i>Tabletop soap dispensers</i>	
Suction tube , for all soap dispensers 1 m	3,- 925 209
Soap bottle plastic 250 ml, WP190-193	9,- 923 610
Soap bottle plastic 500 ml, WP190-193	9,- 923 606
Soap bottle plastic 1000 ml, WP190-193	9,- 923 646
Soap bottle stainless steel 500 ml, WP190-193	68,- 924 031
Soap bottle plastic 500 ml, WP195	5,- 925 217
Mounting set for soap bottle WP190-193	22,- 924 026
Bottle swivel nut for soap bottle WP190-193	13,- 924 025
Bottle swivel nut for soap bottle WP195	11,- 925 212
Pressure spring WP105/106, WP190-195	7,- 924 001
Push button + spring WP190	43,- 924 000
Push button + spring WP191-1	43,- 924 301
Push button + spring WP191-3	124,- 924 303
Push button + spring WP193	44,- 924 300
Upgrade set 12-part WP190-193, WP 105/106	46,- 924 010
Upgrade set 8-part WP190-193, WP 105/106	34,- 924 011
Upgrade set WP195	46,- 925 200
Internal fittings WP190	84,- 924 014
Internal fittings WP191-1	90,- 924 023
Internal fittings WP191-3 (until 2013)	189,- 924 028
Internal fittings WP191-3 (from 2014)	204,- 924 021
Internal fittings WP193	100,- 924 193
Outlet nozzle WP190	16,- 924 012

Article	Prices in € Ident-No.
<i>Accessories</i>	
Replacement brush head AC221/260/261, PC261, WP161/162	5,- 700 223
Separator AC221, satin finished	36,- 924 210
Separator AC221, highly polished	44,- 932 210
Handle AC221, satin finished	31,- 924 225
Handle AC221, highly polished	42,- 931 225
Handle with brush AC221, satin finished	36,- 924 224
Handle with brush AC221, highly polished	47,- 931 224
Brush container holder AC221/261, satin finished	56,- 924 213
Brush container holder AC221/261, highly polished	68,- 931 213
Brush container AC221/261, WP161/162, satin finished	70,- 924 209
Brush container AC221/261, WP161/162, highly polished	93,- 931 209
Handle AC260/261, WP161/162, satin finished	18,- 924 269
Handle AC260/261, WP161/162, highly polished	34,- 931 269
Handle with brush AC260/261, WP161/162, satin finished	24,- 924 278
Handle with brush AC260/261, WP161/162, highly polished	39,- 931 278
Handle PC261	23,- 929 006
Handle with brush PC261	31,- 924 279
Brush container PC261	8,- 925 100
Rubber buffer AC217/218/219	3,- 924 235

Spare parts

Article	Prices in € Ident-No.
<i>Soap dispenser with fixed soap tank and disinfectant dispensers</i>	
Pump with tank for soap dispensers 200 ml, WP107/173-1/174, PP17/107	42,- 937 021
Pump with tank for sensor soap dispensers 200 ml, WP173e-1/174e	42,- 937 024
Pump with tank for soap dispensers 700 ml, WP101-1/173-2/174-1, PP101	46,- 937 025
Pump with tank for soap dispensers 1100 ml, WP102-1/173-3, PP102	47,- 937 026
Pump with tank for disinfectant dispensers 950 ml, WP102-7/173-7/174-7/575	56,- 937 040
Pump with tank for sensor disinfectant dispensers 950 ml, WP102e-7/173e-7/174e-7/575e	56,- 937 045
Pump WP104 (until 2006)	67,- 923 004
Pump WP120	39,- 925 134
Plastic bottle 500 ml, WP120	8,- 925 119
Pump WP121	41,- 925 135
Plastic bottle 1000 ml, WP121	8,- 925 122
Pushbutton with spring WP105/106 (from 1996)	37,- 924 302
Soap container + lid plastic WP105/106 (from 1996)	11,- 922 555
Internal fittings WP105/106 (from 1996)	72,- 924 016
Pressure valve WP105 (from 1996)	81,- 924 692
Pressure valve WP106 (from 1996)	81,- 923 692
Upgrade kit with door WP105/106 (until 1995)	128,- 923 695
Upgrade kit with door WP105/106 (from 1996)	128,- 923 696
Upgrade set 14-part WP122-1/WP122-3	46,- 924 013

Article	Prices in € Ident-No.
<i>Soap dispensers and foam soap dispensers wall-mounted with soap bottle</i>	
Plug-in tank 850 ml	20,- 937 201
Plastic bottle 500 ml + closing cap	3,- 923 811
Plastic bottle 950 ml + closing cap	3,- 923 700
Pump Soap dispenser (from 2005)	40,- 937 020
Pump Sensor soap dispenser with soap bottle	40,- 937 030
Pump housing Soap dispenser (until 2005)	50,- 923 002
Rear wall Soap dispenser (until 2005), PP/WP 103 (from 2003)	13,- 923 001
Pump housing + rear wall Soap dispenser (until 2005)	54,- 923 023
Pump WP103 (from 2003)	67,- 923 003
Pump + rear wall WP103 (from 2003)	73,- 923 024
Pump housing Soap dispenser (only 2000/2001)	47,- 923 641
Rear wall Soap dispenser (only 2000/2001)	14,- 923 640
Pump housing + rear wall Soap dispenser (only 2000/2001)	52,- 923 639
Pump Soap dispenser (until 1995)	21,- 710 710

Spare parts

Article	Prices in € Ident-No.
<i>Bins/Baskets (w x h x d)</i>	
Hygiene bin , plastic WP137/138, ca. 6 l Dimensions: 258 x 245 x 100 mm	18,- 923 595
Hygiene bin , plastic WP177/179, ca. 4 l Dimensions: 185 x 245 x 83 mm	16,- 923 557
Mesh basket , plastic coated L190/WP198, ca. 43 l Dimensions: 264 x 336 x 485 mm	43,- 923 190
Mesh basket , plastic coated WP131, ca. 16 l Dimensions: 414 x 384 x 103 mm	35,- 923 721
Mesh basket , plastic coated WP133, ca. 12 l Dimensions: 264 x 384 x 123 mm	31,- 923 724
Mesh basket , plastic coated WP134/500/510/530/535/540/545, ca. 11 l Dimensions: 264 x 384 x 103 mm	31,- 923 720
Mesh basket , plastic coated WP139/520, ca. 18 l Dimensions: 264 x 236 x 285 mm	35,- 923 722
Mesh basket , plastic coated WP180/181, ca. 36 l Dimensions: 264 x 476 x 285 mm	35,- 923 180
Mesh basket , plastic coated WP501/511, ca. 11 l Dimensions: 264 x 276 x 145 mm	31,- 923 723
Mesh basket , chrome plated WP610/L133, ca. 12 l Dimensions: 264 x 384 x 123 mm	38,- 924 724
Mesh basket , chrome plated WP612, ca. 7 l Dimensions: 264 x 222 x 123 mm	35,- 924 725
Mesh basket , chrome plated WP147/501x/511x/512x, ca. 32 l Dimensions: 260 x 600 x 200 mm	67,- 922 934

Article	Prices in € Ident-No.
<i>Other</i>	
Replacement brush head WP152/153	8,- 922 087
Brush with handle WP152/153	31,- 922 088
Roll WP164/167 (until 2013)	12,- 922 025
Roll WP164/167 (from 2014)	12,- 922 031
Spring (1 pair) WP170/520	11,- 923 553
Repair set WP1100/1200	214,- 929 010
Capacitive Sensor WP13xx/14xx	48,- 923 033
Unit f. paper roll dispenser transformer powered WP13x0/14x0	210,- 923 034
Unit f. paper roll dispenser battery powered WP13x1/14x1	210,- 923 035
eModule (without batteries) sensor dispensers	161,- 937 031
Conversion kit WP163-S to WP163 WP163-S	47,- 923 291
Conversion kit WP163 to WP163-S WP163	143,- 923 290

Notes

Ernst Wagner GmbH & Co. KG
Sanitary Fittings in Stainless Steel
Ernst-Abbe-Straße 21
D-72770 Reutlingen
Phone: +49 7121 51539 0
Fax: +49 7121 5153920
info@wagner-ewar.de
www.wagner-ewar.de

WAGNER

EWAR